





Community Action Partnership of Ramsey & Washington Counties, Saint Paul, MN 55104







We work to reduce the causes of poverty and its impact on people's lives in our community

# VISION

Through our work, we aspire to create a society where poverty is abolished and human dignity exists for all



- Empower people to increase economic opportunity
- Engage community members & partners in our work
- Celebrate diversity & inclusion
- Honor social justice & equity
- Work with diverse & committed staff, board, & volunteers





Proud to be Parent Aware 4-star rated!

### **CENTERS**



4 classrooms



5 classrooms 6 classrooms





4 classrooms





7 classrooms 4 classrooms



2 classrooms



1 classroom



4 classrooms



1 classroom



7 classrooms

### **PARTNERS**



4 classrooms



1 classroom



1 classroom



2 classrooms





Children learn best through their experiences

Children learn best when their own way of learning is supported





Children and adults achieve the most when they are respected and trusted

Children feel supported when others understand the importance of their family and culture





Children learn best when the program values family members and caregivers







Children are healthiest when their families and environment are healthy







# **POLICY COUNCIL**

### **HEAD START PROGRAM GOVERNANCE BODY**



### **Membership**

Jessika Thomas-Powell (President)

Jerrell Perry (Vice-President)

Taylor Newsom (Secretary)

Connie Greer (CAPRW BOD, Chair)

Luvidia Williams (Liaison to CAPRW BOD)

Nicole Warner (Llaison to MHSA)

Ayanle Aden Brandon Lara Katra Ali Victor Moore

Jessica Brandl-Hewitt Elizabeth Morrison Daisy Diaz

Kayla Goers

Teonna Green Regina Shavers Mao Her Sahro Shire

Carmen Alicea Hernandez Krishna Tanang Ebyan Hussein

Tha Ka Shaw Paw

Blanca Navarro

Gau Rai

Xong Xiong

Ximines Zedekiah





13 HEAD START POLICIES

55 NEW HIRES

34 MOTIONS

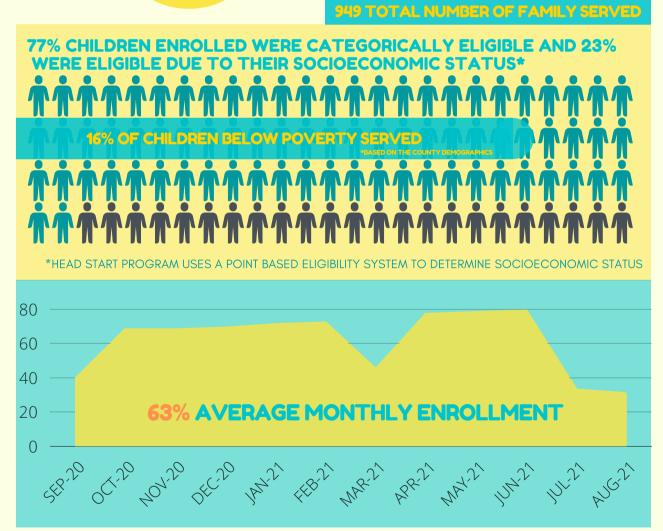


# **ENROLLMENT**

CUMULATIVE ENROLLMENT

792 HEAD START 332
EARLY HEAD
START

18
PREGNANT
WOMEN





# ATTENDANCE

AVG.
MONTHLY
ATTENDANCE
79%

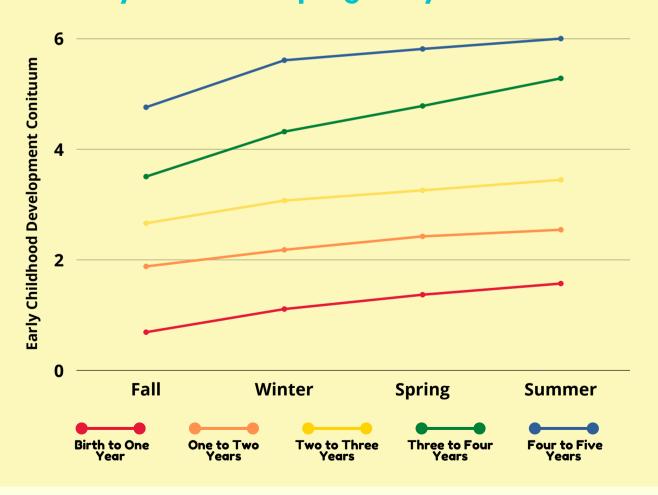






# SCHOOL READINESS/CHILD OUTCOMES

All the children across all the age groups showed an average 36% growth towards School Readiness from when they started the program year







### PROGRAM GOALS

- The program will support the competency of all families and staff to encourage self-sufficiency, leadership and continued personal and organizational stability.
- The Program will better utilize data to guide informed decision-making and overall quality program improvements.
- The program will increase targeted engagement practices with both internal and external stakeholders of Community Action to better reflect and address the needs of the children and families in the community.
- The program will increase awareness of unique individual/family needs in order to provide more responsive and caring practices in addressing the diverse needs of children and families.
- Children will develop a unique sense of identity and belonging that will foster confidence, emotional literacy and the establishment of positive, secure and responsive relationships with adults and children.
- Children will develop and maintain positive, secure and responsive relationships with adults and children.
- Children will develop proficiency in English through classroom and socialization experiences while continuing to engage in opportunities at home to maintain their home language.
- Children will demonstrate a curiosity towards early literacy, including engagement with print materials.
- Through active exploration and discovery of their environment at home and school, children will develop skills that support fundamental concepts in mathematics, scientific reasoning and problem solving.
- Children will engage in perceptual learning to develop increased control, navigation and balance of large and fine motor movements to support their overall growth and development.



# COMPREHENSIVE SERVICES - FAMILY



66%

40%

**FAMILIES RECEIVED FAMILY SERVICE** 

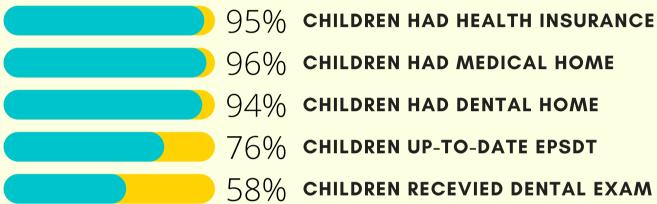
**HOMELESS FAMILIES ATTAINED** HOUSING

- The Head Start/Early Head Start family services team consists of Family Advocates and Early Head Start Home Based Family Support Specialists.
- Our team has been partnering with families to complete the ESQ, Environmental Screening Questionnaire, an assessment tool that looks at the social determinants of health and identifies family strengths & needs.
- Through this process, the Family Services Team collaborates with families in creating meaningful & measurable family goals.
- It is a pleasure building positive relationships with Head Start/Early Head Start families!



# COMPREHENSIVE SERVICES - HEALTH







### COVID VACCINATION CLINICS THE HEAD START PROGRAM

THE HEAD START PROGRAM
COLLABORATED WITH MINNESOTA
DEPARTMENT OF HEALTH AND
ORGANIZED VACCINATION CLINICS FOR
STAFF AND FAMILIES.



#### COVID TESTING

PROGRAM ALSO COLLABORATED WITH MINNESOTA'S

CHILDREN'S CABINET TO CONDUCT COVID-19 TESTING
AND TO ESTABLISH A COVID TESTING STATION IN THE
MAIN OFFICE BUILDING TO OFFER TESTING SUPPORT TO
THE STAFF



## FINANCE AND BUDGET

### **REVENUE STREAMS**

Federal Grant - \$16,838,328

State of MN-1 - \$3,632,903

Federal USDA - \$314,275

Tenant Rental Income - \$29,892

Program Income-General - \$384,888

TOTAL - \$ 21,200,286

#### **EXPENSES**

Wages and Benefits - \$15,397,565

Net Allocations/Support - \$1,737,614

Occupancy - \$876,805

Program Expense - \$776,327

Fees - \$988,379

Operating Expenses - \$532,733

Equipment and Furnishings - \$528,911

Ancillary Expense - \$146,677

Advertising and Insurance - \$108,084

Amortization and Depreciation - \$50,657

Travel - \$16,571

TOTAL - \$ 21,160,3231

### **NET GAIN (LOSS)**

\$39,963

\*The figures represent interim financial reports provided to the Board of Directors on a monthly basis for the program year, September 1, 2020 - August 31, 2021. Community Action is audited annually by an independent audit firm. The independent audit covers the agency fiscal year: October 1, 2020 - September 30, 2021. The most recently completed independent audit, for the agency fiscal year ending September 30, 2020, received an unmodified opinion with no findings.

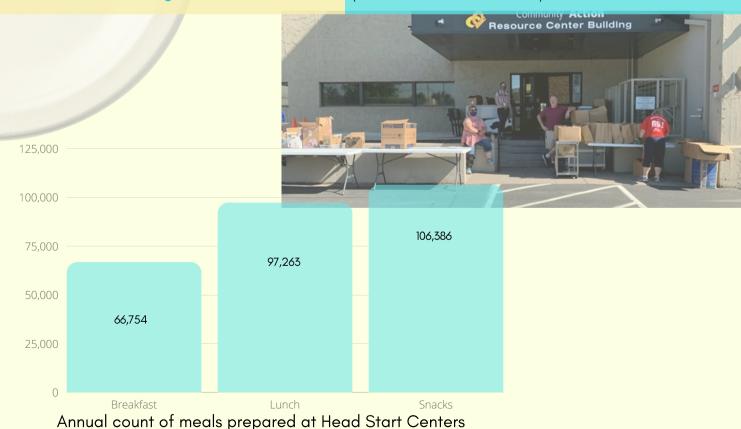


# **MEAL COUNTS**

- Provided meals and snacks to all children attending the program across all options including in-person, virtual, Head Start, and Early Head start
- Meals were offered through delivery or families could pick up meals at a designated center close to their home.
- Transportation routed 15 delivery routes that were delivered Tuesday-Thursday each week

MEAL 4X BREAKFAST 4X LUNCH 4X SNACK

27,584 meals/6,896 bundles delivered to Head Start & Early Head Start families (between October 2020- June 2021)





email for queries: abangarecaprw.org

Or visit us at WWW.CAPRW.ORG